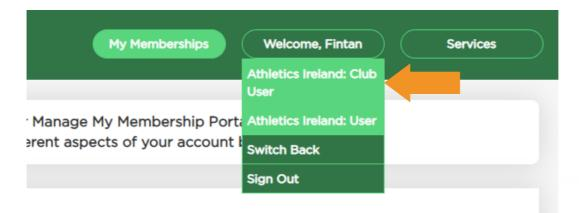
Club Administrator Help Sheet

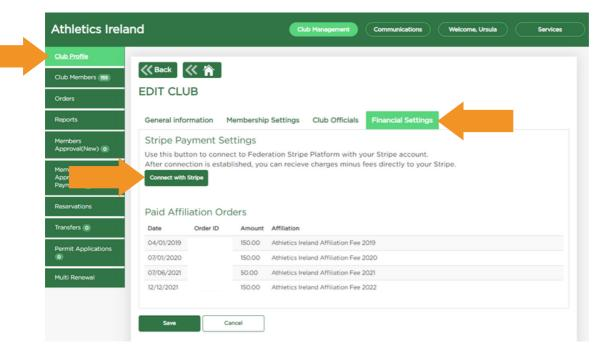
How to Add Club Products



- Log into Athletics Ireland membership system <u>HERE</u>
- Scroll over where it says Welcome NAME, and select: Club User for Club Administration



In order to take payments within the platform you will need to have your Stripe account linked in order to receive the payments. To do this, go to Club Profile, Select Financial Settings and Connect with Stripe.

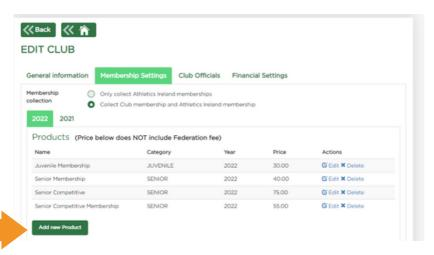


Club Administrator Help Sheet

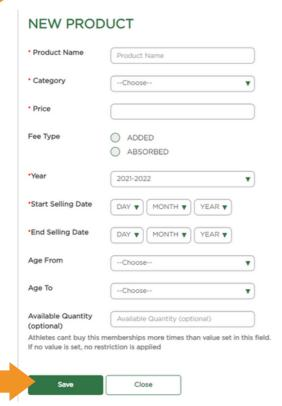
How to Add Club Products



To add a product, in your Club Profile select Membership Settings and 'Add New Product'



5 Enter in the New Product details and Save.



Club Administrator Help Sheet

How to Add Club Products



If you made an error or need to update any products. This can be done in Club Profile, Membership Settings and selecting edit on any of the listed products.

